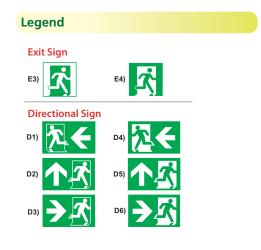
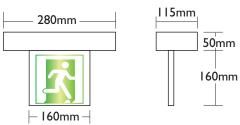
"LED FIBRE-LITE" EXIT SIGN SERIES

Features

- Slim and compact
- Ceiling-mount by default, Wall-mount for special made
- Single-face or double-face application
- Minimum maintenance
- Lower power consumption
- c/w clear acrylic panel
- Option: Flashing upon actuation by fire signal (dry contact)

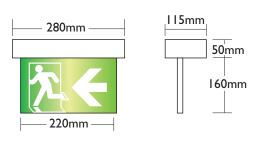




Size of CX-LED-165-P-OPL







Size of CX-LED-220-P-OPL

Technical Data

Model	CX-LED-165-P-OPL	CX-LED-220-P-OPL
	GMS with white powder coating	
Lamp	Super Bright LED Line	
Line Voltage	A/C 220V~240V 50Hz +6%-10%	
Discharge Duration	3 Hours	
Recharge Period	12 Hours	
Battery	Sealed Ni-cd/ Ni-mh High Temperature Rechargeable Battery 14.4V 800mAh	
Power Consumption	~3W	
Operating Temperature	0°C - 50°C	
Compliance	BS EN 60598-2-22; BS 5266-1; FSD PPA 104A(4 th Revision); FSD Code of Practice Clause 5.10 Exit Sign	